BCPS Staff Survey 2018

run on 10/16/2018







Staff Survey for Schools

1 survey(s) 69 response(s)

Report Filters

Ethnicity: N/A **Tag:** N/A School: N/A

Gender: Role: N/A N/A

Experience: N/A Race:

N/A

run on 10/16/2018



Staff Survey for Schools

1 survey(s) 69 response(s)



AdvancED Certified Content

Report Summary

Overall Score: 4.17

Network Average: 4.08



By Survey Section

Section Score | Network Average




Network Average: 4.22



Governance and Leadership: 4.2

Network Average: 4.12



Teaching and Assessing for Learning: 4.14

Network Average: 3.97



Resources and Support Systems: 4.08

Network Average: 4.08



Using Results for Continuous

Improvement: 4.17

Network Average: 4.1





BCPS Staff Survey 2018

run on 10/16/2018



Staff Survey for Schools

1 survey(s) 69 response(s)




AdvancED Certified Content

Highest Scoring Items

D4: Our school's leaders expect staff members to hold all students to high academic standards.



C1: Our school's purpose statement is clearly focused on student success.



D6: Our school's leaders hold all staff members accountable for student learning.



C5: Our school has a continuous improvement process based on data, goals, actions, and measures for growth.



G1: Our school uses multiple assessment measures to determine student learning and school performance.





BCPS Staff Survey 2018

run on 10/16/2018



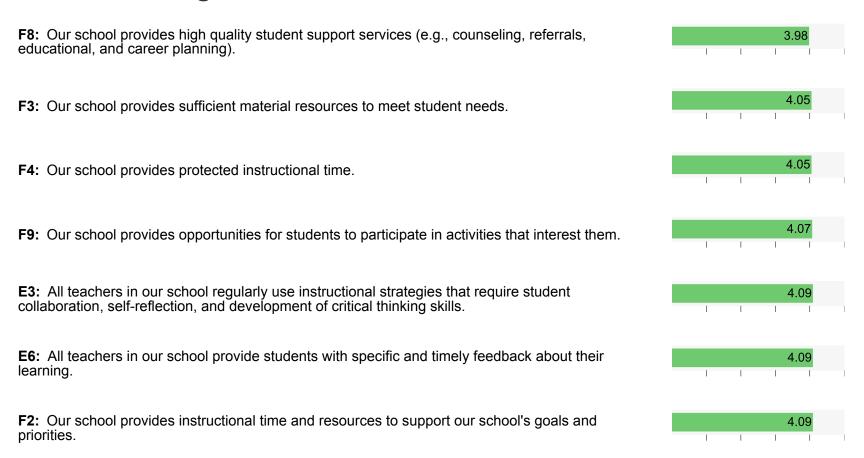
Staff Survey for Schools

1 survey(s) 69 response(s)



AdvancED Certified Content

Lowest Scoring Items

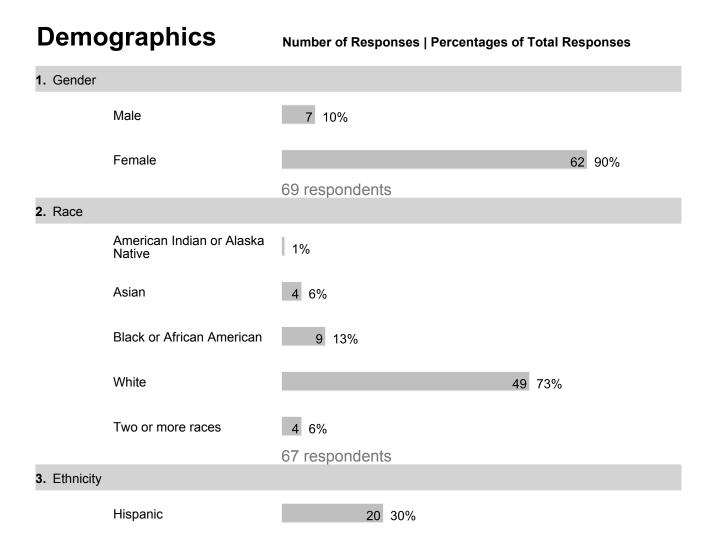


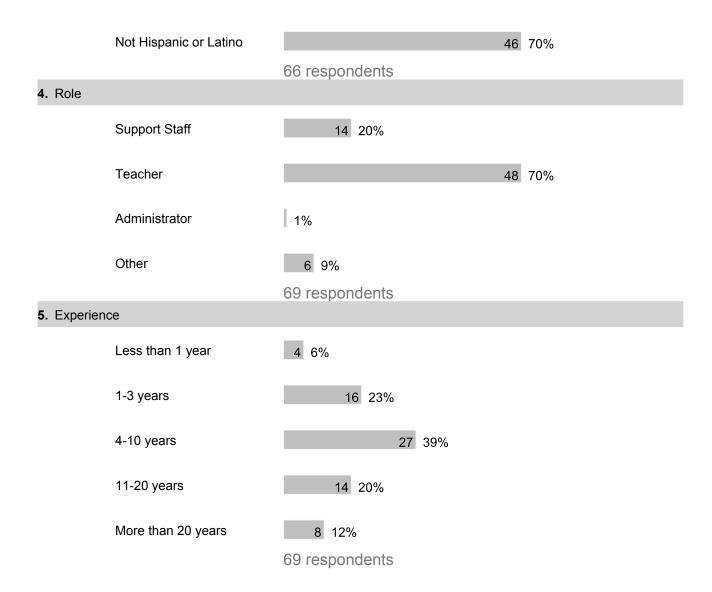


Staff Survey for Schools

1 survey(s) 69 response(s)







Surveys BCPS Staff Survey 2018 run on 10/16/2018



Staff Survey for Schools

1 survey(s) 69 response(s)



AdvancED Certified Content

C. Purpose and Direction

Section score: 4.22 Network average: 4.22	Strongly Agree	Agree	Neutral	Disagree	Strongly Disagree	Not Applicable
	5	4	3	2	1	
			Number	of Respons	es	
		Pe	rcentage o	of Total Res	ponses	
Our school's purpose statement is clearly focused on	33	2	29	1 0	4	0
student success.	49% 67 respondent		3%	1% 0%	6%	0%
2. Our school's purpose statement is formally reviewed and	29	2	29	5 0	4	0
revised with involvement from stakeholders.	43% 67 respondent		3%	7% 0%	% 6%	0%
3. Our school's purpose statement is based on shared	32	2	24	6 1	4	0
values and beliefs that guide decision-making.	48% 67 respondent		6%	9% 19	% 6%	0%
4. Our school's purpose statement is supported by the	30	2	25	6 1	4	1
policies and practices adopted by the school board or governing body.	45% 67 respondent		7%	9% 19	% 6%	1%

5. Our school has a continuous improvement process based on data, goals, actions, and measures for growth.

36	23	3	1	4	0
54%	34%	4%	1%	6%	0%
67 respondents					

D. Governance and Leadership Section score: 4.2 Network average: 4.12	Agree	Agree	Neutral	Disagree	Strongly Disagree	Not Applicable
	5	4	3	2	1	
			Number	of Respons	ses	
		Pe	rcentage	of Total Res	ponses	
	31	2	24	5 1	4	0
1. Our school's governing body or school board complies with all policies, procedures, laws, and regulations.	48%			8% 29		0%
	65 respondents	S				
2. Our school's governing body or school board maintains a		2	25	5 2	4	0
distinction between its roles and responsibilities and those of school leadership.	45% 65 respondents		8%	8% 39	% 6%	0%
3. Our school's leaders support an innovative and	30	2	21	9	1 4	0
collaborative culture.	46% 65 respondents		2%	14% 2	% 6%	0%
4. Our school's leaders expect staff members to hold all	39	1	19	2 1	4	0
students to high academic standards.	60% 65 respondents		9%	3% 29	6%	0%
5. Our school's leaders hold themselves accountable for	34	1	18	8) 4	1
student learning.	52% 65 respondents		3%	12% 0	% 6%	2%
6. Our school's leaders hold all staff members accountable	36	2	21	3 0	4	1
for student learning.	55% 65 respondents		2%	5% 09	% 6%	2%
Our school's leaders regularly evaluate staff members on criteria designed to improve teaching and learning.	33	4	25	1 1	4	1

8. Our school's leaders ensure all staff me	mbers use
supervisory feedback to improve student le	

- **9.** Our school's leaders engage effectively with all stakeholders about the school's purpose and direction.
- **10.** Our school's leaders provide opportunities for stakeholders to be involved in the school.

51% 65 respondents	38%	2%	2%	6%	2%
28	26	6	0	4	1
43% 65 respondents	40%	9%	0%	6%	2%
29	25	5	1	4	1
45% 65 respondents	38%	8%	2%	6%	2%
27	27	6	0	4	1
42% 65 respondents	42%	9%	0%	6%	2%

E. Teaching and Assessing for Learning	Strongly Agree	Agree	Neutral	Disagree	Strongly Disagree	Not Applicable
Section score: 4.14 Network average: 3.97	5	4	3	2	1	
			Number	of Respons	ses	
		Pe	rcentage (of Total Res	ponses	
1. All teachers in our school monitor and adjust curriculum,	27	2	28	1 2	2 4	0
instruction, and assessment based on data from student assessments and examination of professional practice.	44% 62 respondents		5%	2% 3	% 6%	0%
2. All teachers in our school personalize instructional	25	2	28	3 2	2 4	0
strategies and interventions to address individual learning needs of students.	40% 62 respondents		5%	5% 3	% 6%	0%
3. All teachers in our school regularly use instructional	23	3	30	3	2 4	0
strategies that require student collaboration, self-reflection, and development of critical thinking skills.	37% 62 respondents		3%	5% 3	% 6%	0%
4. All teachers in our school use a variety of technologies as	24	2	29	3	2 4	0
instructional resources.	39% 62 respondents		7%	5% 3	% 6%	0%
5. All teachers in our school use a process to inform	26	2	26	4	I 4	1
students of their learning expectations and standards of performance.	42% 62 respondents		2%	6% 29	% 6%	2%
6. All teachers in our school provide students with specific	22	3	30	3 2	2 4	1
and timely feedback about their learning.	35%	48	3%	5% 3	% 6%	2%

62 respondents

7. All teachers in our school use multiple types of	26	29	2	1	4	0
assessments to modify instruction and to revise the curriculum.	42% 62 respondents	47%	3%	2%	6%	0%
8. All teachers in our school use consistent common	28	25	3	2	4	0
grading and reporting policies across grade levels and courses based on clearly defined criteria.	45% 62 respondents	40%	5%	3%	6%	0%
9. All teachers in our school participate in collaborative	27	27	3	1	4	0
learning communities that meet both informally and formally across grade levels and content areas.	44% 62 respondents	44%	5%	2%	6%	0%
10. All teachers in our school have been trained to	. 26	28	4	0	4	0
implement a formal process that promotes discussion about student learning (e.g., action research, examination of student work, reflection, study teams, and peer coaching).	42% 62 respondents	45%	6%	0%	6%	0%
11. In our school, challenging curriculum and learning experiences provide equity for all students in the development of learning, thinking, and life skills.	24	30	4	0	4	0
	39% 62 respondents	48%	6%	0%	6%	0%
12. In our school, related learning support services are	25	29	2	2	4	0
provided for all students based on their needs.	40% 62 respondents	47%	3%	3%	6%	0%
13. In our school, a formal structure exists so that each	28	25	4	0	5	0
student is well known by at least one adult advocate in the school who supports that student's educational experience.	45% 62 respondents	40%	6%	0%	8%	0%
14. In our school, all staff members use student data to	30	23	5	0	4	0
address the unique learning needs of all students.	48% 62 respondents	37%	8%	0%	6%	0%
15. In our school, staff members provide peer coaching to	26	30	0	1	5	0
teachers.	42% 62 respondents	48%	0%	2%	8%	0%
16. In our school, a formal process is in place to support new staff members in their professional practice.	26	28	4	0	4	0

	42% 62 respondents	45%	6%	0%	6%	0%
17. In our school, all staff members participate in	27	30	1	0	4	0
continuous professional learning based on identified needs of the school.	44% 62 respondents	48%	2%	0%	6%	0%
18. In our school, a professional learning program is	29	24	5	0	4	0
designed to build capacity among all professional and support staff members.	47% 62 respondents	39%	8%	0%	6%	0%
19. In our school, all school personnel regularly engage	27	26	4	1	4	0
families in their children's learning progress.	44% 62 respondents	42%	6%	2%	6%	0%
20. In our school, all stakeholders are informed of policies,	23	30	3	1	4	1
processes, and procedures related to grading and reporting	37% 62 respondents	48%	5%	2%	6%	2%

F. Resources and Support Systems	Strongly Agree	Agree	Neutral	Disagree	Strongly Disagree	Not Applicable
Section score: 4.08 Network average: 4.08	5	4	3	2	1	
			Number	of Respons	es	
		Pe	rcentage o	of Total Res	ponses	
Our school provides qualified staff members to support	28	2	27	3 0	4	0
student learning.	45% 62 respondents		4%	5% 0%	6%	0%
2. Our school provides instructional time and resources to	25	2	25	6 1	5	0
support our school's goals and priorities.	40% 62 respondents)% 1	0% 29	% 8%	0%
3. Our school provides sufficient material resources to mee	t 25	2	25	6 2	2 4	0
student needs.	40% 62 respondents)% 1	0% 39	% 6%	0%

3. Our school provides sufficient material resources to meet	25	25	6	2	4	0
student needs.	40%	40%	10%	3%	6%	0%
	62 respondents					
	24	26	6	2	4	0
4. Our school provides protected instructional time.	39%	42%	10%	3%	6%	0%
	62 respondents					
5. Our school provides a variety of information resources to	25	27	5	1	4	0
support student learning.	40%	44%	8%	2%	6%	0%
	62 respondents					
Our school provides a plan for the acquisition and	27	27	4	0	4	0
support of technology to support student learning.	44%	44%	6%	0%	6%	0%
	62 respondents					

7. Our school provides a plan for the acquisition and	24	30	4	0	4	0
support of technology to support the school's operational needs.	39%	48%	6%	0%	6%	0%
	62 respondents					
8. Our school provides high quality student support services	22	25	8	1	6	0
(e.g., counseling, referrals, educational, and career planning).	35% 62 respondents	40%	13%	2%	10%	0%
	02 100pondonto					
9. Our school provides opportunities for students to	19	34	4	1	4	0
participate in activities that interest them.	31%	55%	6%	2%	6%	0%
	62 respondents					
10. Our school maintains facilities that support student	25	29	2	2	4	0
learning.	40%	47%	3%	3%	6%	0%
	62 respondents					
11. Our school maintains facilities that contribute to a safe	27	27	2	2	4	0
environment.	44%	44%	3%	3%	6%	0%
	62 respondents					

G. Using Results for Continuous Improvement

Section score: 4.17 Network average: 4.1

Strongly Agree	Agree	Neutral	Disagree	Strongly Disagree	Not Applicable
5	4	3	2	1	

	5	4	3	2	1	
	Number of Responses Percentage of Total Responses					
1. Our school uses multiple assessment measures to determine student learning and school performance.	29	26	2	0	4	0
	48% 61 respondents	43%	3%	0%	7%	0%
2. Our school employs consistent assessment measures across classrooms and courses.	28	25	1	2	4	1
	46% 61 respondents	41%	2%	3%	7%	2%
3. Our school has a systematic process for collecting, analyzing, and using data.	28	23	3	2	5	0
	46% 61 respondents	38%	5%	3%	8%	0%
4. Our school ensures all staff members are trained in the evaluation, interpretation, and use of data.	27	24	3	2	5	0
	44% 61 respondents	39%	5%	3%	8%	0%
5. Our school uses data to monitor student readiness and success at the next level.	29	24	2	2	4	0
	48% 61 respondents	39%	3%	3%	7%	0%
6. Our school leaders monitor data related to student achievement.	28	26	3	0	4	0
	46% 61 respondents	43%	5%	0%	7%	0%
7. Our school leaders monitor data related to school continuous improvement goals.	27	26	4	0	4	0

44% **43**% **7**% **0**% **7**% **0**% 61 respondents

H. Open-Ended Questions

- 1. What do you like best about our school?
- 2. What do you like least about our school?
- 3. What is one suggestion you would like to offer to improve our school?